

SM0125-064-ATH



APPLICATIONS

- Grid Energy Storage
- UPS Systems
- Voltage Sag Protection
- Industrial Equipment
- Wayside Energy Storage



FEATURES & ADVANTAGES

- Rack Mount Installation
- One Million Cycles Lifetime
- High Power Density
- 10-15 Year Life
- Temperature Monitor
- Overvoltage Monitor







Specifications

-		
Capacitance	Rated ¹	125F
Сараспапсе	Tolerance	-0/+20%
Voltage	Rated	64V DC
Voltage	Surge ²	67V DC
ESR	ESR (DC) - maximum initial	8mΩ
	Maximum leakage ³	6mA
Current	Maximum peak	1900A
Current	Maximum continuous ($\Delta T = 15^{\circ}C$)	85A RMS
	Maximum continuous ($\Delta T = 40^{\circ}C$)	140A RMS
	Maximum energy ⁴	71Wh
Energy	Usable energy⁵	53Wh
Storage	Volumetric energy density ⁶	3.4Wh/L
	Gravametric energy density ⁷	4.7Wh/kg
Power	Power density ⁸	4096W/kg

Temperature

Temperature	Operating temperature range	-40°C to +65°C
Characteristics	Storage temperature range	-40°C to +70°C

Monitor and Control

	Alarm Monitor	Over voltage	YES
		Temperature sensor	YES

Safety

Safety	Short circuit current	8100A
	500V DC Insulation resistance	≥100MΩ
	5600V DC Leakage current	≤10mA
	Environmental ingress protection	IP54

Service Lifetime

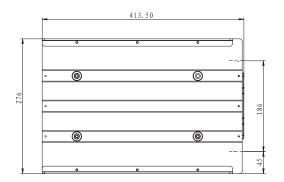
	Product held at rated voltage in 65°C environment for 1500 hours			
Endurance	Change in capacitance (% drop from rated)	≤20%		
	Change in ESR (% increase from maximum initial)	≤100%		
	Product held at rated voltage in 25°C environment			
DC Life	Life (projected)	10+ years		
DC Lile	Change in capacitance (% drop from rated)	≤20%		
	Change in ESR (% increase from maximum initial)	≤100%		
	Cycling from rated voltage to 50% voltage under constant current in 25°C environment			
		tant current		
Cycle Life		1,000,000 cycles		
Cycle Life	in 25°C environment	1,000,000		
Cycle Life	in 25°C environment Life (projected)	1,000,000 cycles		
Cycle Life Storage	in 25°C environment Life (projected) Change in capacitance (% drop from rated)	1,000,000 cycles ≤20% ≤100%		

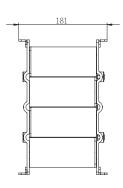
Physical Characteristics

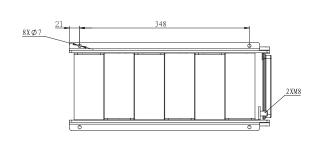
Mechanical	Vibration	GB/T 11287-2000
	Transportation vibration	GB/T 4798.2-2008
	Shock	GB/T 14537-1993



Outline Drawings:







Weight and Size:

Weight: ≤15 kg | **Size:** (Typical value): 413*181*276 (L*W*H) mm

Naming Rules:

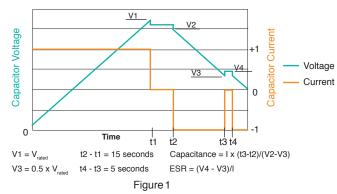
	Туре	Capacaitance	Dash	Rated Voltage	Dash	CMS - Capacitor Management/Monitoring
SM	Supercapacitor Module	0125 = 125F	-	064 = 64V	-	ATH - Active with temp and OV monitor

Notes:

- 1. Measure capacitance and DC internal resistance at 25°C under specified test current per Figure 1
- 2. Maximum voltage is non-repeatable and duration cannot exceed 1s
- 3. Corresponding current value after 72 hours of rated voltage at 25°C
- 4. 0.5C(V_{nom}²)/3600
- 5. $0.5C(V_{nom}^2 0.5V_{nom}^2)/3600$
- 6. Max energy (Wh)/ $\left(\frac{L \times W \times H \text{ (mm)}}{1 \times 10^6}\right)$
- 7. Max energy (Wh)/Weight (kg)

8. Per IEC62391-2,
$$P_d = \frac{0.12V^2}{ESR_{DC}x Weight(kg)}$$

CAP/ESR Measurement Waveform



Precautions:

- This product may vent or rupture if overcharged, reverse charged,incinerated or heated above 100°C
- Do not crush, mutilate, or disassemble
- Do not dispose of unit in trash



Specifications are subject to change without notice.

